







INTERIOR DOORS & HARDWARE | HOW TO ORDER




MEASURING THE FINISHED OPENING

It is important to measure a finished opening in the following places to the nearest 1/8"

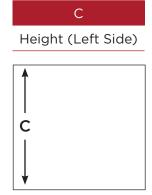


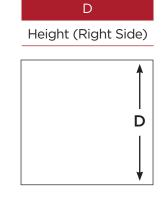
BYPASS DOORS

For bypass doors, use the shortest height measurement and largest width measurement when selecting your door.







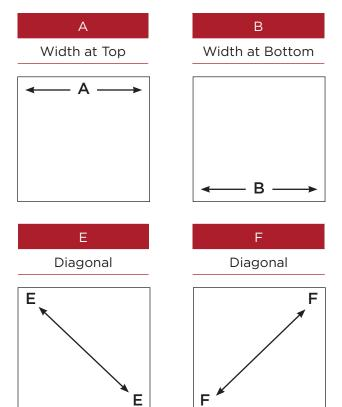


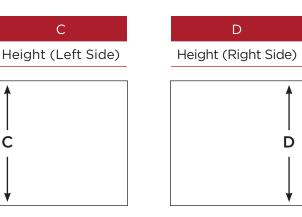




BIFOLD & PIVOT DOORS

For bifold and pivot doors, use the smallest height measurement and smallest width measurement when selecting your door. NOTE: If the diagonal measurements are more than a 1/2" difference, the doors will not slide open or closed completely and the opening should be fixed so the opening is straighter.





INTERIOR DOORS & HARDWARE HOW TO ORDER



GENERAL SIZING INFORMATION

STANDARD SIZES FOR 81" SLIDING BYPASS DOORS (INCLUDES MODELS: EU2010, EU2030, EU2450, EU2460, EU2470, EU3210, EU3220, EU3265, EU3290 AND EU3295)

FINISHED OPENING SIZE	# OF PANELS
48" x 801/4" - 807/8"	2
60" x 80¼" - 80%"	2
72" x 80¼" - 80%"	2

No custom sizing available on these models.

STANDARD SIZES FOR 80½"
TOP ROLL SLIDING BYPASS DOORS
(INCLUDES MODELS: BY0100,
BY0106, BY0108, BY0109
AND BY0120)

FINISHED OPENING SIZE	# OF PANELS
48" x 80" - 81"	2
60" x 80" - 81"	2
72" x 80" - 81"	2
84" x 80" - 81"	2
96" x 80" - 81"	2
108" x 80" - 81"	3
120" x 80" - 81"	3
144" x 80" - 81"	3
192" x 80" - 81"	4

STANDARD SIZES FOR 96"
TOP ROLL SLIDING BYPASS DOORS
(INCLUDES MODELS: BY0100)

FINISHED OPENING SIZE	# OF PANELS
48" x 95½" - 96½"	2
60" x 95½" - 96½"	2
72" x 95½" - 96½"	2
84" x 95½" - 96½"	2
96" x 95½" - 96½"	2
108" x 95½" - 96½"	3
120" x 95½" - 96½"	3
144" x 95½" - 96½"	3
192" x 95½" - 96½"	4

STANDARD SIZES FOR 801/2"
BOTTOM ROLL SLIDING BYPASS DOORS
(INCLUDES MODELS: BY0220, BY0230, BY0250, BY320B AND BY320P)

FINISHED OPENING SIZE	# OF PANELS
48" x 80" - 80¾"	2
60" x 80" - 80¾"	2
72" x 80" - 80¾"	2
84" x 80" - 80¾"	2
96" x 80" - 80¾"	2
108" x 80" - 80¾"	3
120" x 80" - 80¾"	3
144" x 80" - 80¾"	3
192" x 80" - 80¾"	4

STANDARD SIZES FOR 96"
BOTTOM ROLL SLIDING BYPASS DOORS
(INCLUDES MODELS: BY0220, BY0230,
BY0250, BY320B AND BY320P)

FINISHED OPENING SIZE	# OF PANELS
48" x 95½" - 96¼"	2
60" x 95½" - 96¼"	2
72" x 95½" - 96¼"	2
84" x 95½" - 96¼"	2
96" x 95½" - 96¼"	2
108" x 95½" - 96¼"	3
120" x 95½" - 96¼"	3
144" x 95½" - 96¼"	3
192" x 95½" - 96¼"	4

STANDARD SIZES FOR 801/2" BIFOLD DOORS (INCLUDES MODELS: EU3010, EU3080, EU3110, AND EU3150)

FINISHED OPENING SIZE	# OF PANELS
24" x 80½" - 805%"	2
30" x 80½" - 805%"	2
36" x 80¼" - 805%"	2

No custom sizing available on these models.

INTERIOR DOORS & HARDWARE | HOW TO ORDER



GENERAL SIZING INFORMATION

STANDARD SIZES FOR 801/2" BIFOLD DOORS (INCLUDES MODELS: BI0221. BI321B AND BI321P)

FINISHED OPENING SIZE	# OF PANELS
24" x 80%" - 80%"	2
30" x 80%" - 80%"	2
36" x 80%" - 80%"	2
48" x 80%" - 80%"	4
60" x 80%" - 80%"	4
72" x 80%" - 80%"	4

STANDARD SIZES FOR 96" BIFOLD DOORS (INCLUDES MODELS: BI321B AND BI321P)

FINISHED OPENING SIZE	# OF PANELS
24" x 95 %" - 96 %"	2
30" x 95 %" - 96 %"	2
36" x 95%" - 96%"	2
48" x 95%" - 96%"	4
60" x 95%" - 96%"	4
72" x 95%" - 96%"	4

STANDARD SIZES FOR 801/2" PIVOT DOORS (INCLUDES MODELS: PV3330. PV3340, PV5401 AND PV5402)

FINISHED OPENING SIZE	# OF PANELS
24" x 80¼" - 80%"	2
30" x 80¼" - 805%"	2
36" x 80¼" - 80%"	2

No custom sizing available on these models.

#inspiredbyrenin



TUPELO, MS 38804

110 WALKER DRIVE BRAMPTON, ON L6T 4H6 **T.** (800) 493-5263

W. RENIN.COM E. INFO@RENIN.COM Follow Us





